

Farm House Cottage Cuckoo Lane | Pinchbeck | Lincolnshire | PEI I



KEY FEATURES

- A Grade II Listed South Lincolnshire Period Thatched Cottage
- Situated in a Quiet Semi-Rural Setting only 3 Miles from Spalding
- Entrance Hall, Kitchen, Family Room, Dining Room and Reception Room
- Four Double Bedrooms, One with En Suite and a Family Bathroom
- Detached, Self-Contained Annex with Attached Workshop and Storages
- Outdoor Heated Swimming Pool with Decked Terrace and Lawn Garden
- Detached Double Garage, Gravelled Drive and Ample Parking Area
- Three Timber Stables and Circa an Acre Post and Rail Paddock
- Total Plot Extends to Approximately 2 Acres (Subject to Measured Survey)
- Total Accommodation of Main House is Approx. 2397 Sq.Ft and Annex is 773 Sq.Ft.





A charming extended, thatched cottage sits in a rather idyllic rural Life magazine in 2021. "We had the thatch replaced in 2021 and spot surrounded by its garden and paddocks just north of the pretty recorded every stage with photographs. It was a joy to watch the market town of Spalding with easy access to excellent schools, fascinating, highly skilled and lengthy process, sadly rather a dying shopping and facilities. The grade II listed, four bedroomed house, art now," inform the owners. A new thatch should last a good forty the principal one en suite, is full of character and enjoys a good years. All the property's windows are timber-framed but doubleconnection with the garden and its swimming pool, as well as a glazed ensuring a warm and cosy home. The interior displays a wealth sizeable annex which could be used for extra accommodation or be of overhead beams but is flooded with natural light. Downstairs, an extensive office suite for a business. Further outbuildings include the extension has been so cleverly constructed that it is hard to stables, a workshop and storage.

size which dates to between 1730 and 1740 but was extended very brick fireplace with old beam containing an open fire, a gorgeous sympathetically using reclaimed materials in 1990. The fine thatch is focal point to the room. particularly beautiful with a straw pheasant surveying the land from the ridge. The house and thatcher were featured in Lincolnshire The formal dining area is in a large, carpeted hall where the stairs

distinguish between the old and the new. A very generous living room with reclaimed timbers has windows facing east and south, The thatched part was the original cottage which was almost half the French doors opening onto the lawn and a substantial reclaimed

the old part of the property. A utility room is beyond. The kitchen, with its old quarry-tiled wonderfully bright house despite any expectations in an old cottage. floor, is fitted with an abundance of units and features an oil-fired Aga which heats the hot water too. Most of the appliances are free-standing although there is a built-in microwave in Upstairs, the character continues with sloping ceilings, dormer windows, exposed timbers and the utility room which is also fitted with a sink and plenty of cupboards.

The kitchen links directly into a family room currently used for everyday dining and watching handheld shower mixer tap and a bidet. television, which has an open fire in the brick fireplace. The floor is solid oak. All the reception

rise, whilst the kitchen leads off a tiled hall where the back door opens onto the garden, in rooms and the kitchen have south facing windows and reasonably high ceilings making this a

plank doors. Three of the bedrooms are exceptionally large, the master benefitting a tiled en suite with large shower, and all four face south. The family bathroom has a fitted bath with a




























ANNEX











This delightful property sits on just under two acres and is fully enclosed swimming pool creates a lovely sense, in summer, of being on holiday. "It's with metal-framed solid timber gates at the entrance. A spacious gravelled such a sun trap outside the kitchen door. You can lie on the sun lounger by drive offers parking for numerous vehicles and a timber double garage the pool and feel as if you're abroad!" declare the owners. "The pool has stands at the far end. The annex is positioned parallel to the house and swim jets and Jacuzzi jets and is about 4 feet at the deep end; it's a good has been used for both offices and as extra accommodation. "We have depth for children. We've had a lot of guests here – we think the pool is an aerial photograph from 1982 showing the property as a lettuce farm a special draw! It's a fantastic place to bring up children of all ages with with the annex being the packing shed! Since then it has been turned into so much space and no near neighbours so you can hold parties without accommodation that could be used for a multitude of purposes. It would worrying about the noise!" be ideal, with a bit of attention, for instance, as an Airbnb," say owners. "It could generate a healthy income and is completely separate from the main house, having its own boiler and separate electrical distribution board. to get into the village. Everything is really accessible; our teenage children The previous owners ran a business from here even using the adjoining can walk to a bus to get to college and we are only 3 miles from Spalding workshop as office space. There's a lot of space out there with a double bedroom, a storage room and a good sized living room adjoining a kitchen and elsewhere. There are some wonderful dog walks especially along the and a bathroom." Along the back of the annex are two large storage River Glen which is no distance away. We also enjoy launching our dingy rooms in tandem, one with an inner lining making it extra secure.

The equestrian facilities include an approximately one acre paddock completely fenced in post and rail and sheltered by high evergreen trees and hedging. Water is to the paddock on an automatic feeder system. Farm House Cottage is ideal for a family as there is an excellent choice 9ft. 7in. and another 9ft. 7in. x 8ft. 5in. adjoining each other, and another Grammar, rated Outstanding by Ofsted, the Grammar School (for boys) for a horse or as a foaling box measuring 15 ft. 7 in. x 11 ft. 6 in. There is and the High School (for girls), the latter also rated Outstanding, in also a chicken run in one corner.

The quiet and peaceful garden is expansive, largely laid to lawn but with decking directly from the south facing side of the house. Here, the heated are nearby and the AI is about 40 minutes' drive.

"It's a great location. You are in the heart of countryside yet it is so easy station with trains connecting to Peterborough for fast trains to London on the river and you can easily get to three riverside pubs: The Ship at Pinchbeck upstream, The Ship at Surfleet downstream before it enters the River Welland, and The Riverside."

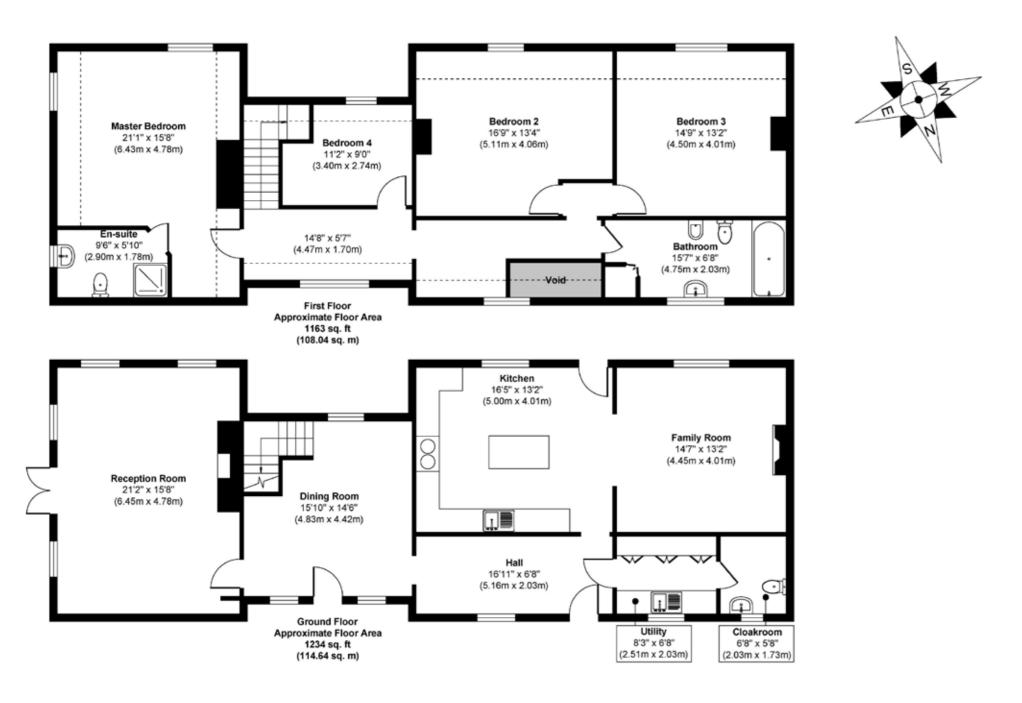
Three timber stables stand in the field close to the drive, one I lft. I in. x of secondary schools in catchment such as co-educational Bourne Spalding. Ayscoughfee Hall is a preparatory school in Spalding and plenty more independent schools are slightly further afield. Travelling by car is straightforward as trunk roads - the A16, the A17, the A15 and the A52 -





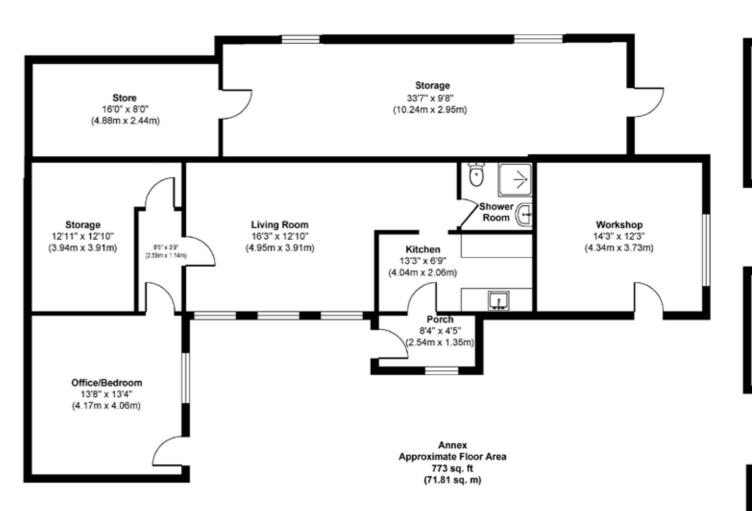






Agents notes:

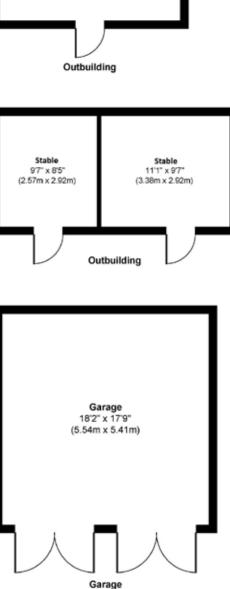
The floor plans are for illustration purposes only. All measurements: walls, doors, window fittings and appliances and their sizes and locations are shown conventionally and are approximate only and cannot be regarded as being a representation either by the seller or his agent. © Unauthorised reproduction prohibited.



Approx. Gross Internal Floor Area
Main House = 2397 sq. ft / 222.68 sq. m
Annex = 773 sq. ft / 71.81 sq. m
Outbuilding = 820 sq. ft / 76.18 sq. m

Illustration for identification purposes only, measurements are approximate, not to scale.

Produced by Elements Property



Stable 157" x 11'6"

(4.75m x 3.51m)











LOCAL AUTHORITY: South Holland District Council

SERVICES:

Mains Electricity and Water, Septic Tank and Oil Fired Central Heating

Council Tax Band: C

TENURE: Freehold

DISCLAIMER:

These particulars, whilst believed to be accurate, are set out as a general outline only for guidance and do not constitute any part of an offer or contract. Intending purchasers should not rely on them as statements of representation of fact, but must satisfy themselves by inspection or otherwise as to their accuracy. No person in the employment of Fine & Country or Rutland Country Properties has the authority to make or give any representation or warranty in respect of the property.

We would also point out that we have not tested any of the appliances and purchasers should make their own enquiries to the relevant authorities regarding the connection of any services.

The property is a Listed Building and therefore does not require an Energy Performance Certificate







Fine & Country
Tel: +44 (0) 1780 750 200
stamford@fineandcountry.com
The Old Jewellers, 30 High Street East, Uppingham, Rutland, LE15 9PZ

